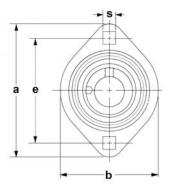
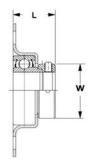


Eccentric Collar Locking

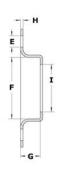






Unit No.		Shaft Dia.		Dimensions inch / mm					Bolt	Bearing	Housing	Weight Lbs	
				а	е	s	b	L	w	Size	No.	No.	kg
CSA40MFM	201-8 202-10	1/2 5/8		<b>3-3/16</b> 81.0	<b>2-33/64</b> 63.9	<b>9/32</b> 7.1	<b>2-21/64</b> 59.1	<b>1.126</b> 28.6	<b>1-1/8</b> 28.6	<b>1/4</b> M6	CSA201-8 202-10	40-2-MFM	<b>0.44</b> 0.20
CSA47MFM	204 204-12	3/4	20		<b>2-51/64</b> 71.0	<b>11/32</b> 8.7	<b>2-5/8</b> 66.7	<b>1.220</b> <i>31.0</i>	<b>1-1/4</b> 31.8	<b>5/16</b> <i>M8</i>	CSA204 204-12	47-2-MFM	<b>0.66</b> 0.30
CSA52MFM	205 205-14 205-15 205-16	7/8 15/16 1	25	<b>3-3/4</b> 95.3	<b>3</b> 76.2	<b>11/32</b> 8.7	<b>2-51/64</b> 71.0	<b>1.220</b> <i>31.0</i>	<b>1-1/2</b> 38.1	<b>5/16</b> M8	CSA205 205-14 205-15 205-16	52-2-MFM	<b>0.66</b> 0.30
CSA62MFM	206 206-17 206-18 206-19 206-20	1-1/16 1-1/8 1-3/16 1-1/4S	30		<b>3-35/64</b> 90.1	<b>13/32</b> 10.3	<b>3-5/16</b> 84.1	<b>1.406</b> 35.7	<b>1-3/4</b> 44.5	<b>3/8</b> M10	CSA206 206-17 206-18 206-19 206-20	62-2-MFM	<b>1.10</b> 0.50

Housing Only	Shaft	Dimensions (In.)							
Part Number	Size	E	F	G	н	I			
40-2-MFM	1/2 5/8	9/32 Square	1.5748 (40 mm)	0.512	0.074	1.250			
47-2-MFM	3/4	11/32 Square	1.8504 (47 mm)	0.590	0.074	1.428			
52-2-MFM	7/8 15/16, 1	11/32 Square	2.0472 (52 mm)	0.590	0.074	1.625			
62-2-MFM	1-1/16, 1-1/8 1-3/16, 1-1/4	13/32 Square	2.4409 (62 mm)	0.709	0.089	2.018			



Standard Stock Item is Zinc Plated